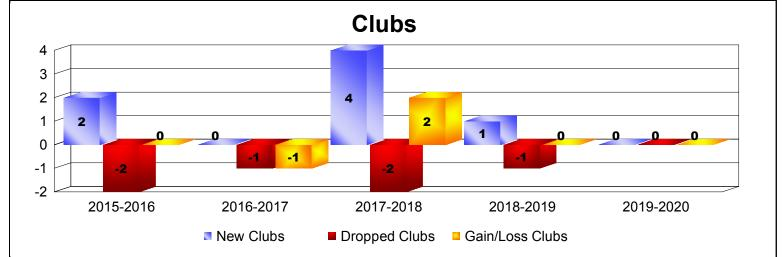
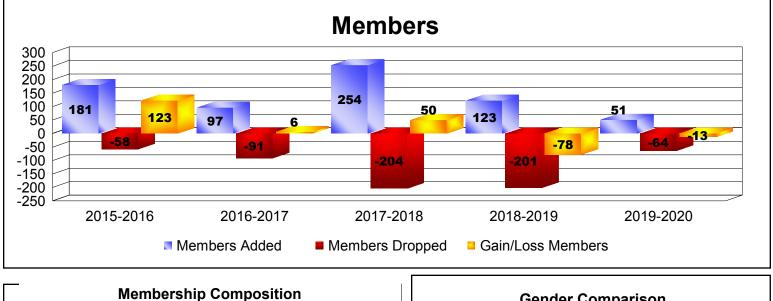
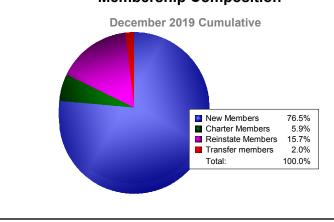
District 204 GUAM

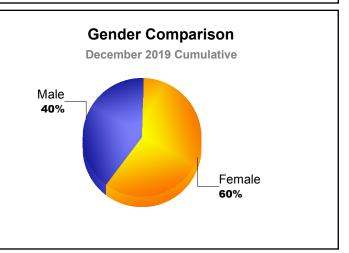
As of December 2019 Cumulative

Year	New Clubs	Dropped Clubs	Gain/ Loss Clubs	New Members	Charter Members	Reinstate Members	Transfer Members	Total Member Added	Total Members Dropped	Gain/ Loss Members
2015-2016	2	-2	0	121	58	2	0	181	-58	123
2016-2017	0	-1	-1	97	0	0	0	97	-91	6
2017-2018	4	-2	2	126	120	7	1	254	-204	50
2018-2019	1	-1	0	75	28	15	5	123	-201	-78
2019-2020	0	0	0	39	3	8	1	51	-64	-13
Average	1	-1	0	92	42	6	1	141	-124	18

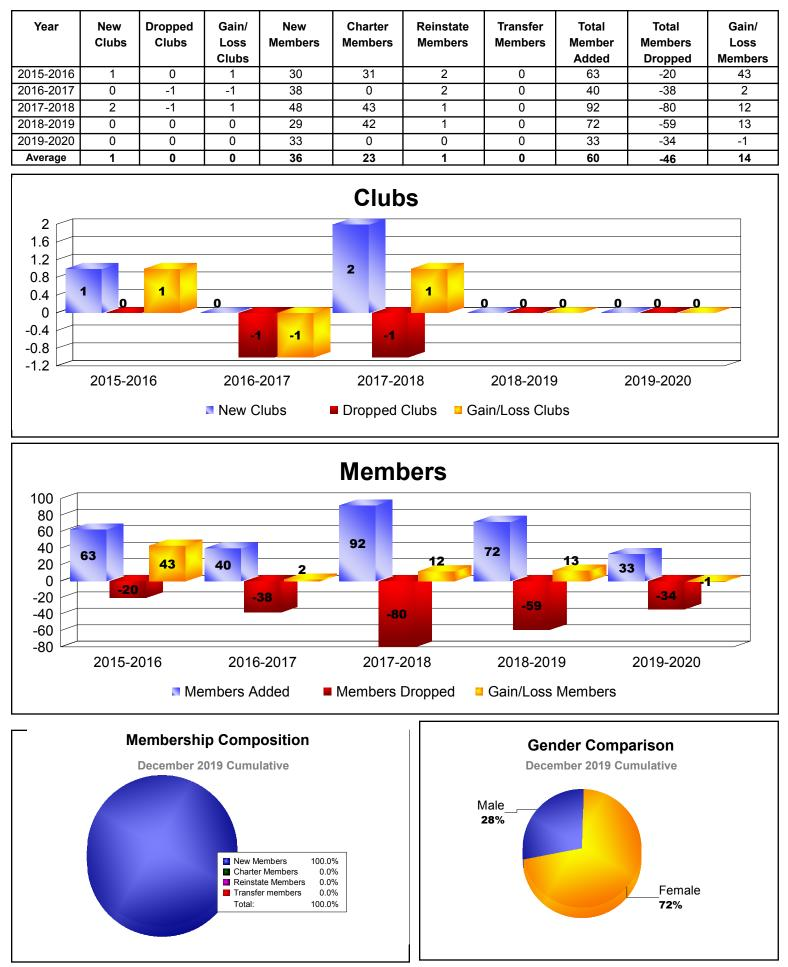








District 204 CNMI



4:35:08AM

District 204 MARSHALL ISLANDS

